


Application	Interrupted Uninterrupt	ed
Thermal Current Rating ( <sup>I</sup> th)	100A	7
ntermittent Current Rating:		
30% Duty	185A	
10% Duty	160A	1
50% Duty	140A	7
60% Duty	130A	1
70% Duty	120A	Z
Rated Fault Current Breaking Capa	city ( <sup>/</sup> cn) 5ms Time Constant:	
in accordance with UL583*) C88	800A at 48V	
DC88B	600A at 80V	4
		4
Maximum Recommended Contact \ 0C88		
DC88B	48V D.C. 96V D.C.	4
		4
Typical Voltage Drop per pole acros		
Normally Open	< 40mV	
Normally Closed	< 50mV	4
Mechanical M.T.B.F	>5 x 10 <sup>6</sup>	
Coil Voltage Available (U <sub>S</sub> )  Rectifier board required for A.C.)  Coil Power Dissipation:	From 6 to 240V D.C.	4
Highly Intermittent Rated Types	20 - 30 Watts	
ntermittently Rated types	15 - 20 Watts	1
Prolonged Rated Types	13 - 15 Watts	
Continuously Rated Types	7 - 13 Watts	1
Maximum Pull-In Voltage (Coil at 20		
Highly Intermittent Rated types		
Max 25% Duty Cycle)	60% U <sub>S</sub>	Z
ntermittently Rated types Max 70% Duty Cycle)	60% U <sub>S</sub>	4
Prolonged Operation Max 90% Duty Cycle)	60% U <sub>s</sub>	Z
Continuously Rated Types 100% Duty Cycle)	66% U <sub>S</sub>	4
Orop-Out Voltage Range	10 - 25% U <sub>S</sub>	<b>4</b>
Typical Pull-In Time	20ms	4
Typical Drop-Out Time (N/O Contac	cts to Open):	
Vithout Suppression	5ms	4
With Diode Suppression	50ms	
Nith Diode and Resistor (Subject to resistance value)	8 - 20ms	4
Typical Main Contact Changeover	Fime (milliseconds):	1
Normally Closed to Normally Open		
Normally Open to Normally Closed		1
Typical Contact Bounce Period	3ms	
Operating Ambient Temperature	- 40°C to + 60°C	1
Guideline Contactor Weight:		1
DC88	990 gms	
Per Auxiliary	+ 20 gms	
Vith Blowouts	+ 50 gms	4
Auxiliary	, and the second	
Auxiliary Thermal Current Rating	5A	
Auxiliary Contact Switching Capa		
- Capital Capi	5A at 24V D.C.	
	2A at 48V D.C.	
	0.5A at 240V D.C.	4
	aximum Continuous Current	

The DC88 motor reversing type of contactor has been designed for direct current loads, particularly motors as used on electric vehicles such as industrial trucks. The DC88 is a monoblock construction, resulting in a compact design which is compatible with modern electronic control systems. Developed for both interrupted and uninterrupted loads, the DC88 is suitable for switching Resistive, Capacitive and Inductive loads.

- Interrupted current opening and closing on load with frequent switching (results in increased contact resistance).
- Uninterrupted current no or infrequent load switching requirements (maintains a lower contact resistance).

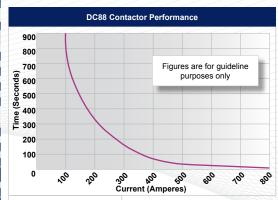


DC88A (with integral bracket)




The main contact circuit, designed for motor reversing, has a built in failsafe, so that if both coils are energised simultaneously the contact arrangement is open circuit. The DC88 has double breaking main contacts with silver alloy contact tips, which are weld resistant, hard wearing and have excellent conductivity. The DC88 M8 main stud terminals can be configured in a variety of ways in order to suit the application. Coil connections are by means of 6.3mm spades and mounting is via the supplied bracket and can be horizontal or vertical, when vertical the M8 contact studs should point upwards. If the requirement is for downwards orientation we can adjust the contactor to compensate for this.

DC88 (with optional tapped holes)



Contact Performance Key:

— Interrupted and
Uninterrupted
Current



General		Sullix		
Auxiliary Contacts	0	Α		
Auxiliary Contacts - V3	X			
Magnetic Blowouts†	0	В		
Magnetic Blowouts - High Powered <sup>†</sup>	0	В		
Armature Cap	0			
Mounting Brackets (For options see overleaf)	0			
Magnetic Latching <sup>†</sup> (Not fail safe)	0	М		
Closed Contact Housing <sup>‡</sup>	0			
Environmentally Protected IP66 (see DC88-1000P Catalogue sheet)	0	Р		
EE Type (Steel Shroud)	0			
Contacts				
Large Tips	0	L		
Textured Tips	0	Т		
Silver Plating	X			
Coil				
AC Rectifier Board (Fitted)	0			
Coil Suppression <sup>†</sup>	0			
Flying Leads	0	F		
Manual Override Operation	0			
M4 Stud Terminals	Χ			
M5 Terminal Board	0			
Vacuum Impregnation	0			
Key: Optional ○ Standard • N	lot Availa	ble X		
† Connections become polarity sensitive				

<sup>‡</sup> Open Housing Available

DC88 Available Options

- Performance data provided should be used as a guide only. Some de-rating or variation from figures may be necessary according to application.
- Thermal current ratings stated are dependant upon the size of conductor being used
- For further technical advice email: technical@albrightinternational.com
- Albright reserve the right to change data without prior notice

\* Please check our web site for product UL status







