

The SW260 is designed for use in telecommunication and power distribution applications where an uninterrupted load is switched. These contactors are primarily for use with Direct Current loads but can also be used with Alternating Currents.

Albright International

Uninterrupted current - no or infrequent load switching requirements (maintains a lower contact resistance).

The SW260 features double breaking main contacts with silver alloy tips which are weld resistant, hard Application Uninterrupted Thermal Current Rating (¹th) 300A Intermittent Current Rating 30% Duty 550A 40% Duty 475A 50% Duty 425A 60% Duty 385A 70% Dutv 360A Rated Fault Current Breaking Capacity (Icn) Resistive Load: (in accordance with UL508*) SW260 450A at 60V D.C. Maximum Recommended Contact Voltages (Ue): SW260 60V D.C. Typical Voltage Drop per pole across New Contacts at 100A <50mV Mechanical M.T.B.F >1 x 10⁶ Coil Voltage Available (U_S) (Rectifier board required for A.C.) From 6 to 240V A.C./D.C Coil Power Dissipation: Highly Intermittent Rated Types 40 - 50 Watts Intermittently Rated Types 30 - 40 Watts Prolonged Rated Types 15 - 30 Watts Continuously Rated Types 10 - 15 Watts Maximum Pull-In Voltage (Coil at 20° C) Guideline: Highly Intermittent Rated types 60% U_S (Max 25% Duty Cycle) Intermittently Rated types (Max 70% Duty Cycle) 60% U_s Prolonged Operation (Max 90% Duty Cycle) 60% Us Continuously Rated Types 66% U_ (100% Duty Cycle) Drop-Out Voltage Range 10 - 30% U_c Typical Pull-In Time 15ms / Typical Drop-Out Time (N/O Contacts to Open): Without Suppression 8ms / With Diode Suppression 60ms With Diode and Resistor 25ms (Subject to resistance value) Typical Contact Bounce Period < 5ms **Operating Ambient Temperature** -40° C to $+60^{\circ}$ C Guideline Contactor Weight SW260 950 ams With Auxiliary + 20 gms Auxiliary Details Auxiliary Thermal Current Rating 5A Auxiliary Contact Switching Capabilities (Resistive Load): SW260A SW260C 5A at 24V D C 2A at 48V D.C 0.5A at 240V D.C. Advised Connection Sizes for Maximum Continuous Curren Copper busbar 194mm² [0.3inch²] Cable Rated suitable for Application Key: 🖌 = Uninterrupted

Note: Where applicable values shown are at 20°C

* Please check our web site for product UL status

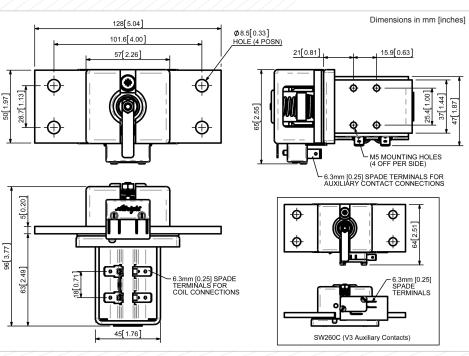
Performance data provided should be used as a guide only. Some de-rating or variation from figures may be necessary according to application.

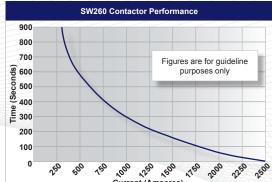
- Thermal current ratings stated are dependant upon the size of conductor being used
- For further technical advice email: technical@albrightinternational.com

Albright reserve the right to change data without prior notice

wearing and have excellent conductivity. Silver plating on the main contacts is standard for the SW260, however, optionally it can be excluded from the specification. This compact contactor can be busbar mounted vertically or horizontally, but if mounted vertically, the coil should be at the bottom. Optional extras for the SW260 include auxiliary switches, brackets, coil finishes and magnetic latching which allows the contactor to remain closed while consuming no coil power. Please note, although still available the SW260 has been superseded by the SW300.



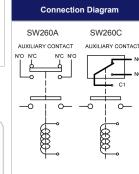




Current (Amperes)

Contact Performance Key:

Uninterrupted Current



SW260 Available Options		
General		Suffix
Auxiliary Contacts	0	А
Auxiliary Contacts - V3	0	С
Magnetic Blowouts [†]	Х	
Magnetic Blowouts - High Powered [†]	Х	
Armature Cap	Х	
Mounting Brackets (see Busbar Series Catalogue)	0	
Magnetic Latching [†] (Not fail safe)	0	Μ
Closed Contact Housing	Х	
Environmentally Protected IP66	Х	
EE Type (Steel Shroud)	Х	
Contacts		
Large Tips	Х	
Textured Tips	Х	
Silver Plating (fitted as standard)	0	
Coil		
AC Rectifier Board (Fitted)	0	
Coil Suppression [†]	0	
Flying Leads	0	F
Manual Override Operation	0	
M4 Stud Terminals	х	
M5 Terminal Board	Х	
Vacuum Impregnation	0	
Key: Optional O Standard	Not Availa	able X
[†] Connections become polarity sensitiv	/e	

Albright International Ltd, Evingar Trading Estate, Ardglen Road, Whitchurch, Hampshire, RG28 7BB, UK Tel: +44 (0)1256 893060, Fax: +44 (0)1256 893562, Dedicated Sales Tel: +44 (0)1256 890030, Fax: +44 (0)1256 890043 E-mail: sales@albrightinternational.com or technical@albrightinternational.com Web Site: www.albrightinternational.com